

NAME DATE DRAWN 8/6/21 CHECKED ENG APPR.

ALL DIMENSIONS ARE IN INCHES AND ARE NOMINAL. DIMENSIONS ON ACTUAL TRAILER MAY VARY FROM WHAT IS SHOWN ON PRINT BASED ON ACTUAL FRAMING AND TRAILER STRUCTURE. UNLESS NOTED AS CRITICAL

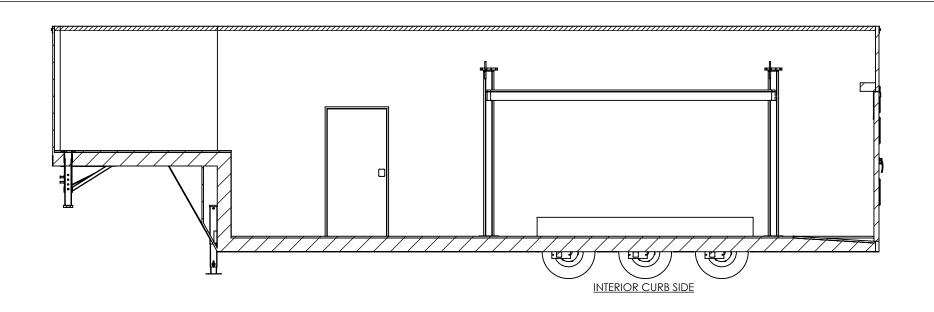
TEMPLATE WBG\$A8.5x40TTA FLOORPLAN

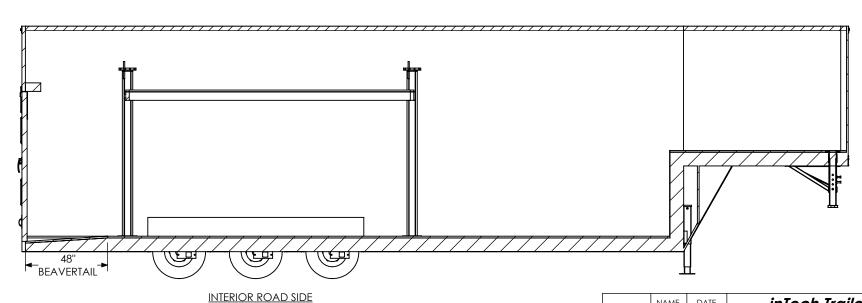
inTech Trailers

PROPRIETARY AND CONFIDENTIAL THE INFORMATION CONTAINED IN THIS DRAWING IS THE SOLE PROPERTY OF INTECH TRAILERS. ANY REPRODUCTION IN PART OR AS A WHOLE WITHOUT THE WRITTEN PERMISSION OF INTECH TRAILERS IS PROHIBITED.

REV. DWG. NO. Α WBG\$A8.5 TTA Trailer Assembly SCALE: 1:54 SHEET 1 OF 4

 $GRID = 12" \times 12"$





STANDARD:

- INTERIOR HEIGHT - 120"

- ENTRANCE DOOR - 36"

PROPRIETARY AND CONFIDENTIAL

THE INFORMATION CONTAINED IN THIS DRAWING IS THE SOLE PROPERTY OF INTECH TRAILERS. ANY REPRODUCTION IN PART OR AS A WHOLE WITHOUT THE WRITTEN PERMISSION OF INTECH TRAILERS IS PROHIBITED.

	NAME	DATE	
DRAWN	NjM	8/6/21	
CHECKED			
ENG APPR.			

ALL DIMENSIONS ARE IN INCHES AND ARE NOMINAL, DIMENSIONS ON ACTUAL TRAILER MAY VARY FROM WHAT IS SHOWN ON PRINT BASED ON ACTUAL FRAMING AND TRAILER STRUCTURE, UNLESS NOTED AS CRITICAL

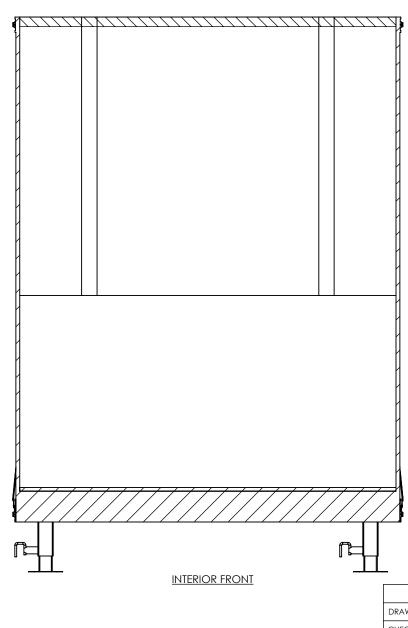
TEMPLATE WBGSA8.5x40TTA INTERIOR SIDES

C NO

 DWG. NO.
 REV.

 WBGSA8.5 TTA Trailer Assembly
 A

 SCALE: 1:56
 SHEET 2 OF 4



PROPRIETARY AND CONFIDENTIAL

THE INFORMATION CONTAINED IN THIS DRAWING IS THE SOLE PROPERTY OF INTECH TRAILERS. ANY REPRODUCTION IN PART OR AS A WHOLE WITHOUT THE WRITTEN PERMISSION OF INTECH TRAILERS IS PROHIBITED.

NAME DATE DRAWN 8/6/21 NjM CHECKED ENG APPR.

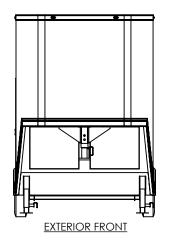
ALL DIMENSIONS ARE IN INCHES AND ARE NOMINAL. DIMENSIONS ON ACTUAL TRAILER MAY VARY FROM WHAT IS SHOWN ON PRINT BASED ON ACTUAL FRAMING AND TRAILER STRUCTURE. UNLESS NOTED AS CRITICAL

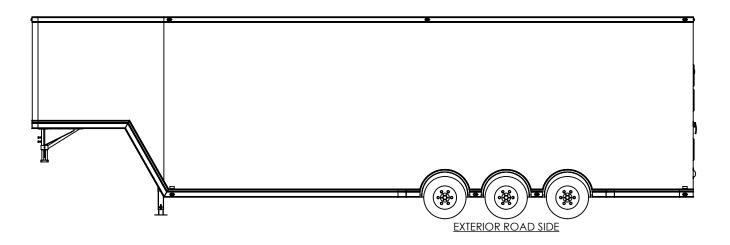
inTech Trailers

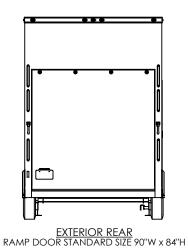
TEMPLATE WBGSA8.5x40TTA INTERIOR FRONT

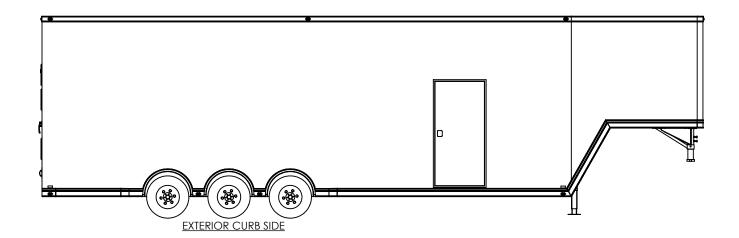
DWG. NO. REV. WBGSA8.5 TTA Trailer Assembly SHEET 3 OF 4 SCALE: 1:25

Α









PROPRIETARY AND CONFIDENTIAL

THE INFORMATION CONTAINED IN THIS DRAWING IS THE SOLE PROPERTY OF INTECH TRAILERS. ANY REPRODUCTION IN PART OR AS A WHOLE WITHOUT THE WRITTEN PERMISSION OF INTECH TRAILERS IS PROHIBITED.

	NAME	DATE	
DRAWN	NjM	8/6/21	
CHECKED			
ENG APPR.			

ALL DIMENSIONS ARE IN INCHES AND ARE NOMINAL. DIMENSIONS ON ACTUAL TRAILER MAY VARY FROM WHAT IS SHOWN ON PRINT BASED ON ACTUAL FRAMING AND TRAILER STRUCTURE. UNLESS NOTED AS CRITICAL

TEMPLATE WBGSA8.5x40TTA EXTERIOR SIDES

 DWG. NO.
 REV.

 WBGSA8.5 TTA Trailer Assembly
 A

 SCALE: 1:70
 SHEET 4 OF 4